# Vertigo Sound VSE-4 VST3 / AU / AAX Plug-In User Manual



### Version 1.0

### Vertigo Sound VSE-4 Plug-In Table of Contents

**Preference Settings** 

Preset Manager

Input Section / High

Output Section / Lo

EQ Bands I - VI

**Filter Type Selection** 

<u>Filter Types</u>

<u>Overdrive Module</u>

<u>Signal Chain Order</u>



	3
	_4
<u>n Pass Filter</u>	5
<u>w Pass Filter</u>	6
	7
<u>)</u>	8
	9
	10
	11

### Vertigo Sound VSE-4 Plug-In **Preference Settings**

Input

Gain 0.00 dB

EQ Sat

EQ Mod 

(**Č**) í

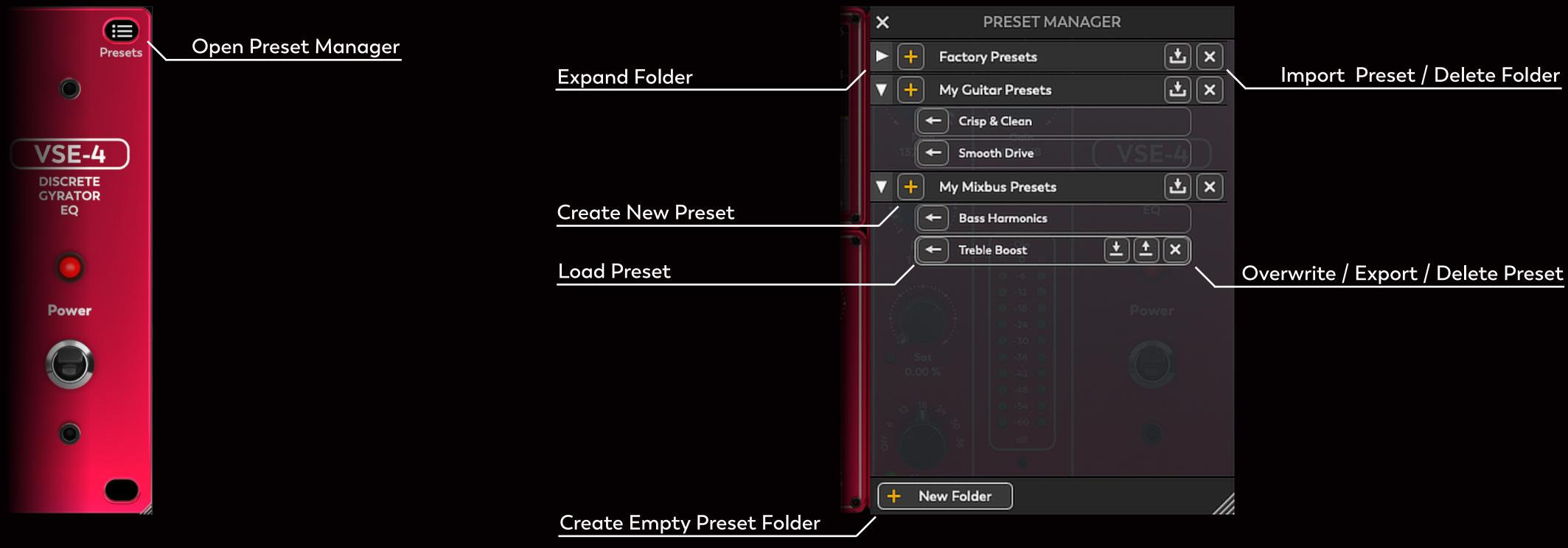






З


### Vertigo Sound VSE-4 Plug-In **Preset Manager**







### Vertigo Sound VSE-4 Plug-In Input Section / High Pass Filter



FM Drive Global On / Off



### Vertigo Sound VSE-4 Plug-In Output Section / Low Pass Filter





### Vertigo Sound VSE-4 Plug-In EQ Bands I - IV






### Vertigo Sound VSE-4 Plug-In Filter Type Selection

Click to start selection

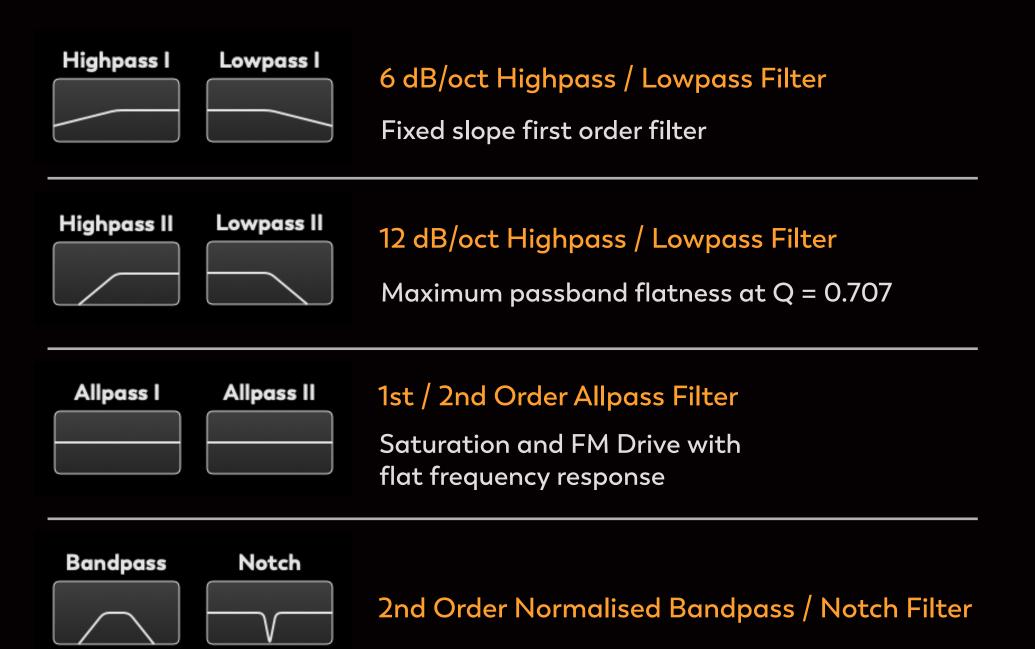
B Highpass I	Lowpass I	Allpass I
Highpass II	Lowpass II	Allpass II



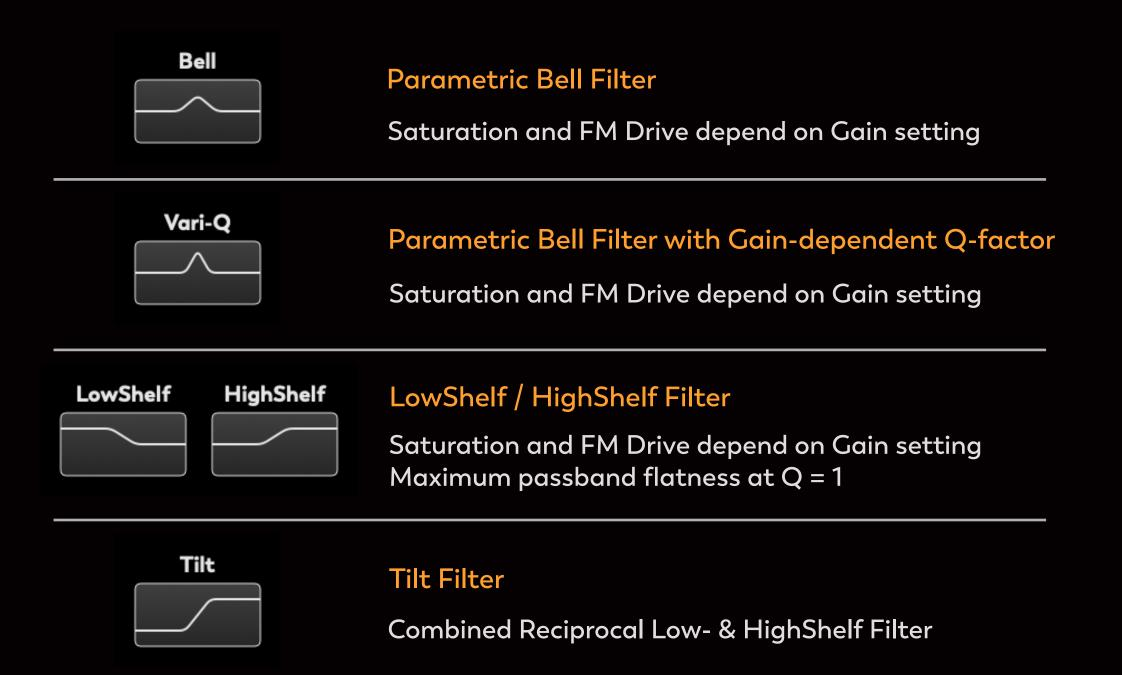




## Vertigo Sound VSE-4 Plug-In **Filter Types**







9

### Vertigo Sound VSE-4 Plug-In **Overdrive Module**



Toggle Bypass



10

### Vertigo Sound VSE-4 Plug-In Signal Chain Order







11